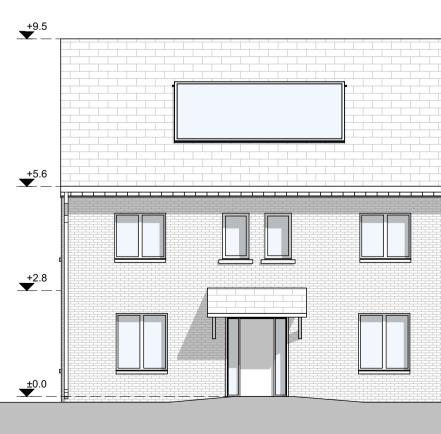




Front Elevation

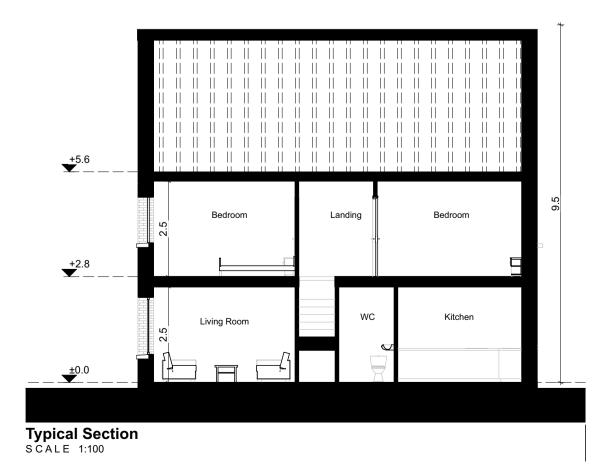
Proposed Area	
Proposed Area	DoHPCLG Area Min.
110.0 m <sup>2</sup>	92.0 m <sup>2</sup>
- HB1 - Space Provision	& Room Sizes
Proposed Area	DoHPCLG Area Min.
38.3 m <sup>2</sup>	32.0 m <sup>2</sup>
40.3 m <sup>2</sup>	34.0 m <sup>2</sup>
21.1 m <sup>2</sup>	13.0 m <sup>2</sup>
e Type - HB1 - Storage Pi	rovision
Proposed Area	DoHPCLG Area Min.
5.0 m <sup>2</sup>	5.0 m <sup>2</sup>
Finished floor levels to so Orientation Handing of type for each	
	Proposed Area 38.3 m <sup>2</sup> 40.3 m <sup>2</sup> 21.1 m <sup>2</sup> Type - HB1 - Storage Pr Proposed Area 5.0 m <sup>2</sup> Finished floor levels to s



Side Elevation

Unit Number: 12,17,22,27





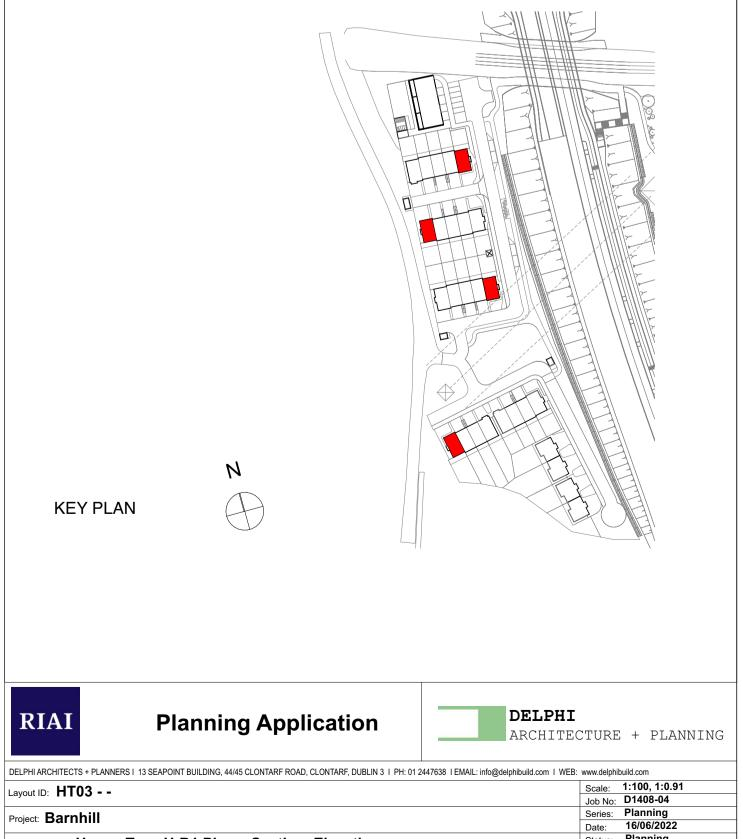
## Notes

Do not scale from this drawing. Use figured dimensions only.

All errors and omissions to be reported to the Architect. This drawing is to be read in conjunction with relevant consultant's drawings. All dimensions are in millimetres and all levels are in meters to match Datums unless otherwise noted.

This drawing is for planning purposes only and not for construction. This drawing or design may not be reproduced without permission.

NOTES ON FINISHES:	
ROOF:	TO BE FINISHED IN SLATE OR CONCRETE ROOF TILES IN SELECTED COLOUR OR SIMILAR APPROVED
WALLS:	SELECTED CLAY BRICKWORK WHERE INDICATED OTHERWISE SELECTED SELF-COLOURED RENDER
JOINERY:	ALL WINDOWS AND DOORS, FRAMES AND LEAFS TO BE ALUMINIUM POWDER COATED TO APPROVED COLOUR OR UPVC OR PAINTED TIMBER TO APPROVED COLOUR. OBSCURE GLAZING WHERE INDICATED TO SENSITIVE
WINDOWS.	
RAINWATER GOODS:	GUTTERS, DOWNPIPES AND FIXINGS TO BE uPVC OR ALUMINIUM POWDER COATED TO SELECTED COLOUR TO MATCH ROOF SLATES.
SOLAR PANELS:	INDICATIVE SOLAR PANEL POSITION, FINAL SOLAR PANEL POSITION DEPENDS ON HOUSE ORIENTATION. THE SOLAR PANELS INDICATED ARE A PROVISIONAL OPTION TO SATISFY RENEWABLE ENERGY REQUIREMENTS OF BUILDING REGULATIONS PART L. SOLAR PANELS MAY BE OMITTED IN FAVOUR OF ALTERNATIVE RENEWABLE ENERGY OPTIONS.



Status: Planning

Project: Barnhill

Drawing Name: House Type H-B1 Plans, Section, Elevations THIS DRAWING TO BE READ IN CONJUNCTION WITH RELEVANT CONSULTANTS DRAWINGS - NOTIFY ARCHITECTS OF ANY DISCREPANCIES - CHECK DIMENSIONS ON-SITE - USE FIGURE DIMENSIONS ONLY - COPYRIGHT RESERVED FOR DAVEY & SMITH ARCHITECTS IT